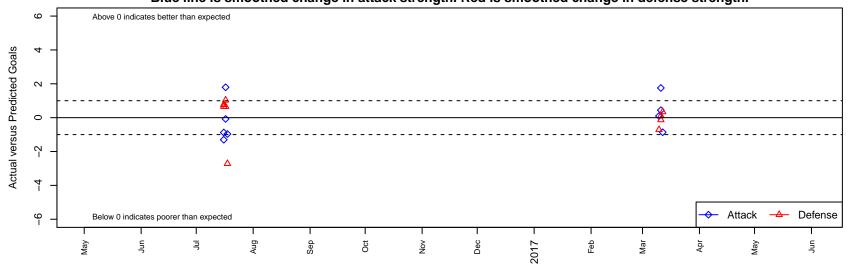
RSF Attack Academy II B01

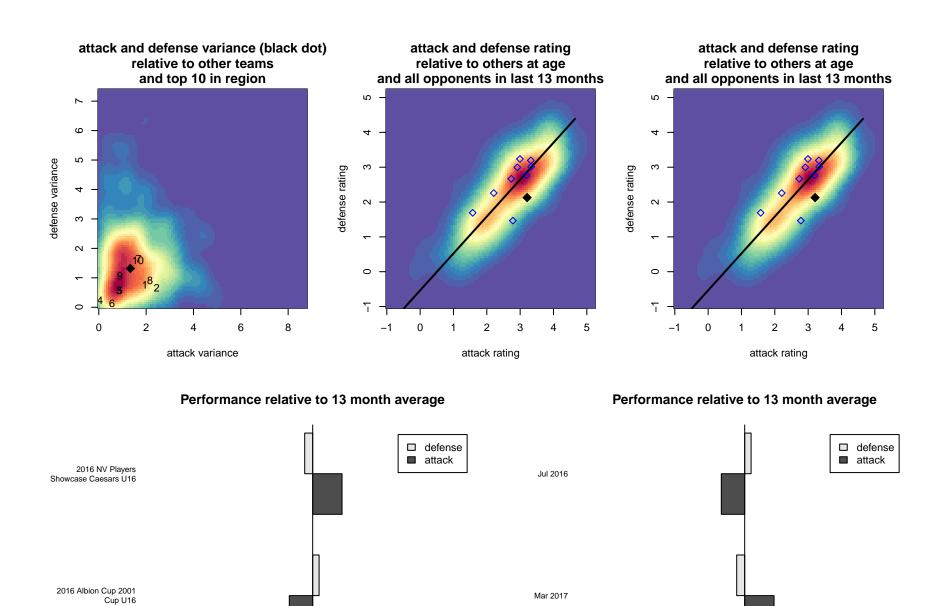
, CAS B01 total strength=1570 attack=24.74 defense=8.39 alt names used: RSF ATTACK ACADEMY 2 (CAS) RSF ATTACK ACADEMY 2 (CAS) Venues played: 2016 Albion Cup 2001 Cup U16 2016 NV Players Showcase Caesars U16

RSF Attack Academy II B01

Dots are actual minus expected GF (blue circles) and GA (red triangles).

Blue line is smoothed change in attack strength. Red is smoothed change in defense strength.





 $^{\circ}$

7

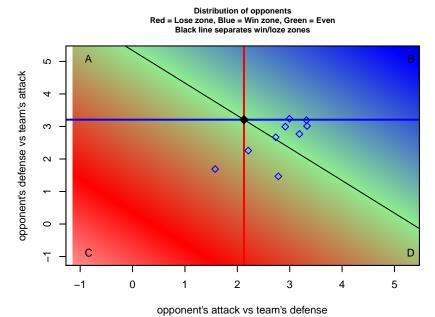
average number of goals per game relative to expected

0

7

average number of goals per game relative to expected

0



olot. A=Neither has attack advantage, B=Opponent has both attack and defense advantage, C=Opponent has both attack and defense disadvantage, D=Both have

date	home		away		venue	pred.home	pred.away
2017-03-12	FRAM Premier B01	3	RSF Attack Academy II B01	0	2016 NV Players Showcase Caesars U16	3.34	0.86
2017-03-11	RSF Attack Academy II B01	2	Pateadores Irvine Blue B01	2	2016 NV Players Showcase Caesars U16	1.56	1.87
2017-03-11	FC Nova Gold B01	1	RSF Attack Academy II B01	4	2016 NV Players Showcase Caesars U16	1.11	2.25
2017-03-10	FC Elk Grove Platinum B01	3	RSF Attack Academy II B01	1	2016 NV Players Showcase Caesars U16	2.29	0.90
2016-07-18	RSF Attack Academy II B01	0	Eastside FC White B01	5	2016 Albion Cup 2001 Cup U16	0.97	2.28
2016-07-17	Albion SC Premier Bates B01	0	RSF Attack Academy II B01	5	2016 Albion Cup 2001 Cup U16	0.65	5.07
2016-07-17	Albion SC OC Academy B01	2	RSF Attack Academy II B01	3	2016 Albion Cup 2001 Cup U16	3.03	1.21
2016-07-16	RSF Attack Academy II B01	0	Arsenal FC South B01	1	2016 Albion Cup 2001 Cup U16	1.30	1.77
2016-07-16	Albion SC OC Premier I B01	1	RSF Attack Academy II B01	3	2016 Albion Cup 2001 Cup U16	1.66	3.88